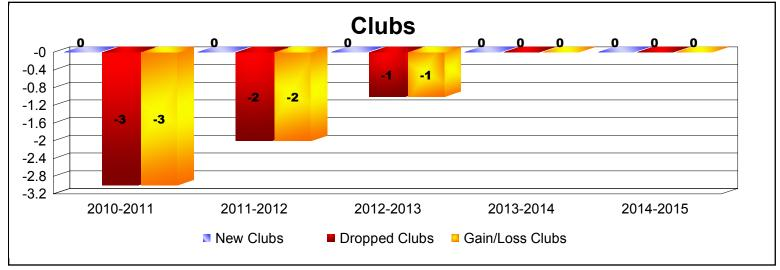
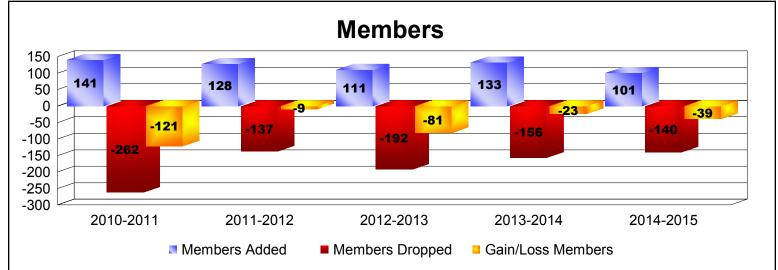
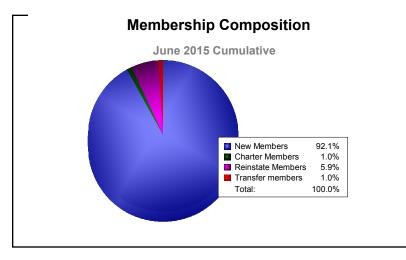
District 32 D

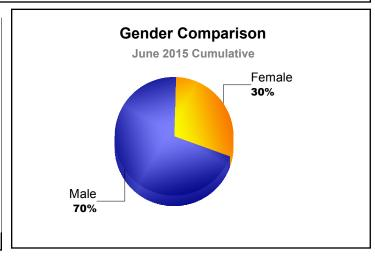
As of June 2015 Cumulative

Year	New Clubs	Dropped Clubs	Gain/ Loss Clubs	New Members	Charter Members	Reinstate Members	Transfer Members	Total Member Added	Total Members Dropped	Gain/ Loss Members
2010-2011	0	-3	-3	120	0	4	17	141	-262	-121
2011-2012	0	-2	-2	108	0	8	12	128	-137	-9
2012-2013	0	-1	-1	100	0	4	7	111	-192	-81
2013-2014	0	0	0	122	0	5	6	133	-156	-23
2014-2015	0	0	0	93	1	6	1	101	-140	-39
Average	0	-1	-1	109	0	5	9	123	-177	-55









MBR0065 Page 1 of 1 7/23/2015 9:08:01AM